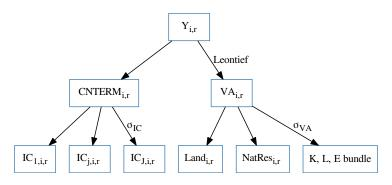
# Stimul: decrease in nitrogen use MIRAGE-e


22 March 2018

### MIRAGE-e - Land and fertilizers treatment I

#### Production function:

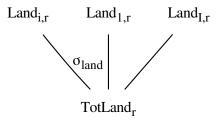


- No direct substitution btw land and feritlizers ⇒ a tax on fertilizers translates in less land cultivated!!
- Fertilizers: included in the crp sector in GTAP (Chemical Rubber Products: basic chemicals, other chemical products, rubber and plastics products)



## MIRAGE-e - Land and fertilizers treatment II

Land mobility (substitution across crops):



Imperfect mobility within a given region: simple CET structure  $\Rightarrow$  same susbtitution btw wheat and maize as btw wheat and pasture...

### MIRAGE-e - Land and fertilizers treatment III

Land expansion: land supply elasticity varies across countries (2 possible values of  $\sigma_{TotLand}$ , 0.25 or 1)

$$TotLand_{r,t} = TotLand_{r,t0} \left( \frac{W_{r,t}^{TotLand}}{P_{r,t0}} \right)^{\sigma_{TotLand}}$$

- $\Rightarrow$  3 possibles improvements:
  - substitution with intermediary consumptions,
  - substitution across land uses,
  - land expansion

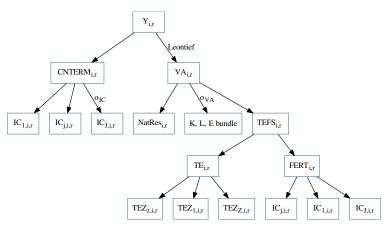
#### Tax on fertilizers

- Assumption: nitrogen represents 25% of the use of *crp* by crop sectors
- Aim: decrease by around 12% of  $IC_{crp,j,EU28}$ , with j in {Cereals, Fibercrops, Oilseeds, OthCrops, Sugar, VegFruits, Wheat}
- Implementation: trial and error... ⇒ increase by 20 pp of the tax on IC prices produces a decrease by 11% of IC<sub>crp,i,EU28</sub>.
- GTAP 9.2, base year=2011, one shot tax increase in 2019.

	Mapping table		Sectors Nb: 3
Code	Label	Aggregation Code 💌	Aggregation Code
pdr	Paddy rice	Cereals	Cereals
wht	Wheat	Wheat	Wheat
gro	Cereal grains nec	Cereals	VegFruits
v_f	Vegetables, fruit, nuts	VegFruits	Oilseeds
osd	Oil seeds	Oilseeds	Sugar
c_b	Sugar cane, sugar beet	Sugar	Fibercrops
pfb	Plant-based fibers	Fibercrops	OthCrops
ocr	Crops nec	OthCrops	Cattle
ctl	Cattle.sheep.goats.horses	Cattle	Animprod
oap	Animal products nec	Animprod	Dairy
rmk	Raw milk	Dairy	Wool
wol	Wool, silk-worm cocoons	Wool	Forestry
frs	Forestry	Forestry	Fishing
fsh	Fishing	Fishing	Energy
coa	Coal	Energy	Minerals
oil	Oil	Energy	Meat
gas	Gas	Energy	Vegoils
omn	Minerals nec	Minerals	Othfood
cmt	Meat: cattle.sheep.goats.horse	Meat	BeyTob
omt	Meat products nec	Meat	Textile
vol	Vegetable oils and fats	Vegoils	OthManuf
mil	Dairy products	Dairy	Chemistry
per	Processed rice	Cereals	Metals
sgr	Sugar	Sugar	Vehicles
ofd	Food products nec	Othfood	Electronic
b t	Beverages and tobacco products	BevTob	Machinery
tex	Textiles	Textile	OthServ
wap	Wearing apparel	Textile	Serv
lea	Leather products	Textile	Transport
lum	Wood products	OthManuf	PubServ
ppp	Paper products, publishing	OthManuf	1 000617
р c	Petroleum, coal products	Energy	
ctb P_c	Chemical rubber plastic prods	Chemistry	
nmm	Mineral products nec	Minerals	
nmm is	Ferrous metals	Metals	
nfm	Metals nec	Metals	
fmp	Metal products	Metals	
myh	Motor vehicles and parts	Vehicles	
otn		Vehicles Vehicles	
	Transport equipment nec Electronic equipment	Venicies Electronic	
ele			
ome	Machinery and equipment nec	Machinery	
omf	Manufactures nec	OthManuf	
ely	Electricity	Energy	
gdt	Gas manufacture, distribution	Energy	
wtr	Water	OthServ	
cns	Construction	OthServ	
trd	Trade	Serv	
otp	Transport nec	Transport	
wtp	Sea transport	Transport	
atp	Air transport	Transport	
cmn	Communication	Serv	
ofi	Financial services nec	Serv	
isr	Insurance	Serv	
obs	Business services nec	Serv	
ros	Recreation and other services	Serv	
osg	PubAdmin/Defence/Health/Educat		
dwe	Dwellings	OthServ	

### MIRAGE-BioF - Land treatment I

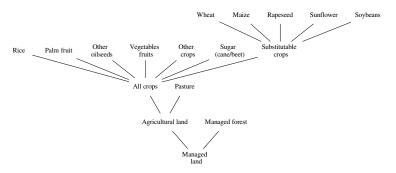
• Land demand (production function):



 $\rightarrow$  possible substitution btw land and fertilisers + imperfect mobility across AEZ, within a given region.

#### MIRAGE-BioF - Land treatment II

 Land mobility (substitution across crops): complex imperfect mobility within a given AEZ, of a given region (Values of sigmas?)



 $\rightarrow$  identification of different types of LUC (pastures, deforestation of managed or natural forests...)

#### MIRAGE-BioF - Land treatment III

Land expansion (land supply):

$$\begin{aligned} \textit{LANDEXT}_{\textit{z},\textit{r},\textit{t}} + \textit{MANAGED\_LAND}_{\textit{z},\textit{r},\textit{t}=0} = \\ \textit{MANAGED\_LAND}_{\textit{z},\textit{r},\textit{t}}^{\textit{Exo}} \left[ \left( \frac{P_{\textit{z},\textit{r},\textit{t}}^{\textit{Managed land}}}{P_{\textit{r},\textit{t}}} \right)^{\sigma} \right] \end{aligned}$$

with 
$$\sigma = \sigma_{z,r}^{L} \left( \frac{Land\_avail_{z,r} - LANDEXT_{z,r,t}}{Land\_avail_{z,r}} \right)$$

⇒ supply elasticity decreases when less land is available